


Thin Film Pyroelectric Flame Sensor

Introduction

The Pyreos thin film pyroelectric infrared flame detectors offer exceptionally high responsivity, a wide field of view of typically 100° (*subject to filter band pass specification) and class leading rapid recovery from thermal and electrical shocks (<1 second downtime). This current mode sensor has excellent signal to noise at the signature 8-10 Hz flicker range of a flame, and can provide accurate discrimination of flame sources in triple IR flame detection systems. The sensor element is built into a low noise circuit that has an internal CMOS op amp with a 10G Ω feedback resistor outputting a voltage signal centred around half the supply rail.



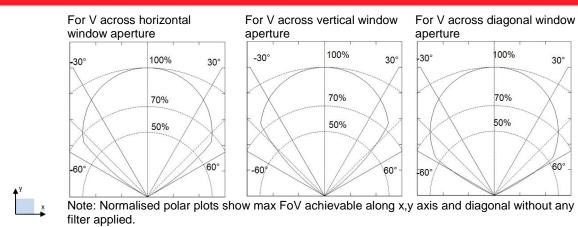
Sensor Characteristics				
Filter aperture	5.2 mm x 4.2 mm			
Element size	1000 µm x 1000 µm			
Package	TO39			
Responsivity 1	150,000 V/W			
D* 1	3.5 x 10 ⁸ cm√Hz/ W			
Noise ¹	Mean 70 µV√Hz			
Field of View	Typical 100° ²			

¹10 Hz, 500 K, room temperature, without window and optics

Electrical Characteristics						
Max. Voltage (+V) ³	8.0 V					
Min. Voltage (+V)	2.7 V					
Output voltage normalised around mid-rail						
Microphonics	S $_{\text{vib}}2~\mu\text{V/vHz}$ at 10 Hz					
Time Constant	~12 ms					
Operating Temperature	-40 to +85 °C					
Storage Temperature	-40 to +110 °C					
Op-Amp with 10 G Ω feedback resistor						
Filter	As per Filters Available table					

Frequency Characteristics

² With reference to filter used in PY0573 ³ Absolute maximum operating voltage



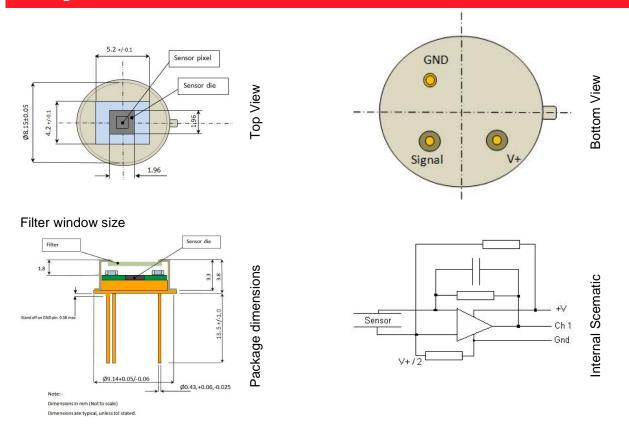
Please note: the information contained in this document is subject to change without further notification. Pyreos reserves the right to alter the performance and any resulting specification. Pyreos may choose not to supply any engineering sample devices as a commercial product. No responsibility is accepted for any consequential loss incurred. LME- Pyreos Ltd, 14-16 The Curve, 32 Research Avenue North, Heriot Watt Research Park, Edinburgh EH14 4AP, UK. Tel: +44 131 322 0732, <u>www.pyreos.com</u>; Copyright Pyreos Ltd 2019



Order Information

Please quote PY-ITV-FLAME–TO39(2+1) and your desired filter combination or quote specific part number PYXXXX as per filter table. Contact: sales@pyreos.com

Package Information



Note: Ensure that the sensor base is not in contact with the PCB in order to avoid shorts.

Filters Available

Part number	PY1580	PY0575	PY0573	PY1600	PY0574	PY1601	PY0576
Filter name	3.38 µm bandpass	3.91 µm bandpass	4.35 µm bandpass	4.48 µm bandpass	4.55 µm band pass	5.0 µm cut on	5.5 µm cut on
Cut on wavelength typical (µm)	3.295	3.865	4.05	4.17	4.34	5.0	5.5
Cut off wavelength typical (µm)	3.475	3.955	4.65	4.79	4.76	-	-

Note: An additional window is required to provide high wavelength blocking (above 8.0 µm) and thermal shielding.

Search terms: current mode, voltage mode, infrared detector, infrared sensor, MIR, mid-IR, thermopile, photodiode

Please note: the information contained in this document is subject to change without further notification. Pyreos reserves the right to alter the performance and any resulting specification. Pyreos may choose not to supply any engineering sample devices as a commercial product. No responsibility is accepted for any consequential loss incurred. LME- Pyreos Ltd, 14-16 The Curve, 32 Research Avenue North, Heriot Watt Research Park, Edinburgh EH14 4AP, UK. Tel: +44 131 322 0732, <u>www.pyreos.com</u>; Copyright Pyreos Ltd 2019